



3.5.1



Pikkutonttu and Digi II

Sauna heater with separate digital control unit.

Application

Heaters are designed for saunas sized 3-14 m³ (see table). Pikkutonttu sauna heaters are available in black, pearlescent green and red. Tops are black on all models.

Dimensisions

Width*)	460 mm
Height	990 mm
Weight	33 kg
Stones	approx. 90 kg

*) see mounting figure





ai II

Structure

The heater outer casing is made of painted corrosion-resistant steel plate. The frame is made of corrosion-resistant and heat-reflective steel. The top is made of pressure-moulded aluminium.

Mounting

The heater is mounted standing on the floor and is fastened to the wall or floor with the (included) mounting screws.

Electrical installation

The heater is connected to a three-phase electrical connection (see 'Electrical connections' on pg. 2).

Control system

The heater is controlled by a control unit equipped with a digital microprocessor. The wall-mounted thermostat sensor monitors the temperature of the sauna room. The heater includes the control unit with a 5-metre cable and thermostat sensor with a 5-metre cable.



Digi II

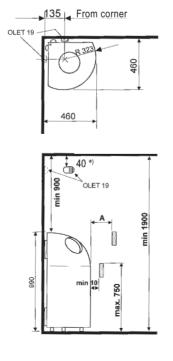
Pikkutonttu sauna heaters

Model	Туре	Power kW	Sauna m³*)	Min. sauna height mm
Pikkutonttu 4	1116-45-0405	4,5	3 - 6	1900
Pikkutonttu 6	1116-60-0405	6,5	5 - 10	1900
Pikkutonttu 9	1116-90-0405	9,0	9 - 14	1900

*) Volymes calculated for fully insulated sauna rooms.

Safety distances and wall mounting

Mounting in corner



Heater	Min. wall mounting distances
kW	A mm
4,5 6,5	40
	150
9,0	150

*) This distance may not be deviated.

Pikkutonttu 4,6 and 9



Electrical connections

The heater is connected using a semi-fixed H0 7 RN-F (or similar) rubber-sheathed cable.

Pikkutonttu Di

Power kW	Fuse A	¹⁾ Heater connection cable mm ²	Fixed connection mm ²
4,5	3 x 10	5 x 1,5	5 x 1,5
6,5	3 x 10	5 x 1,5	5 x 1,5
9,0	3 x 16	5 x 1,5	5 x 2,5

 $^{\mbox{\tiny 1)}}$ Rubber-sheathed cable between junction box and heater.

Control Unit Digi II



The sauna room temperature is controlled by the control unit. It displays the time, heating time duration or temperature.

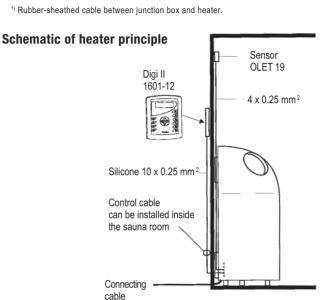
The control unit has a 24-hour timer and 4 presettable memory locations. The control unit is also equipped with setting buttons for any connections to lighting or fans.

SMARTSAUNA function: Sauna temperature, and time when the sauna is ready for bathing are set with the control unit. The control unit monitors the temperature value with the thermostat sensor and the sauna is ready for use at the set time.

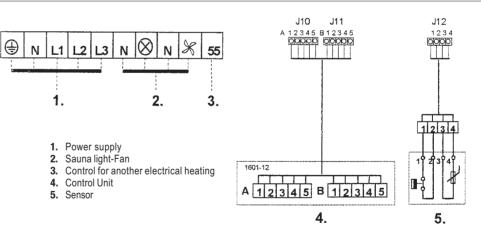
Accessories

Heater quard rail - colour: stainless steel

For more detailed mounting information, consult the mounting and operating instructions included with the sauna heater.



Wiring diagram







Saunatec Group Ltd P.O. Box 15, FIN-10901 Hanko Tel +358 19 280 7300 Fax +358 19 248 5043

info@saunatec.fi www.saunatec.fi